

# **∇321.5∇C1.**



### **ABOUT US**

Established in 1990, Abstract AVR are recognised internationally as one of the UK's leading Architectural, Entertainment and Bespoke LED lighting manufacturers, with over 25 years experience.

Designed, engineered, tried and tested right here in the UK.

With a sterling reputation our architectural LED products have stood the test of time and is a range that you can be sure to put your name to.

This is why our products have been the lighting professionals' tool of choice for over 10 years and will for many years to come.

If you are interested in finding out more about our OEM services, one of our team would be happy to discuss your requirements.



### **INDEX**

CC LED DOWNLIGHTS	4
CC LED INGROUNDS	14
CC LED LED BATON	28
CC LED WASH LIGHTS	34
CC LED DMX DRIVERS	48
CV LED DMX DRIVERS	52
LUC01S CONTROLLER	62
CV LED FLEXIBLE STRIP	64
PIXEL LED	78
EXTRUSIONS	92
SHOW LIGHTING (CANDI BAR, CANDI BLOX, XLITE, XDRIVE, XSTAND)	94
USEFUL CONTACTS	116





### **COLOUR SOURCE 4**

### CC LED DOWNLIGHT

The Colour Source 4 sets the bar for lighting excellence, with a high performance mix-at-source multi-chip LED housed in a precision engineered anodised aluminium housing.

The lighting professionals' downlight of choice.

Compatible With: LUD 48, LUD 192

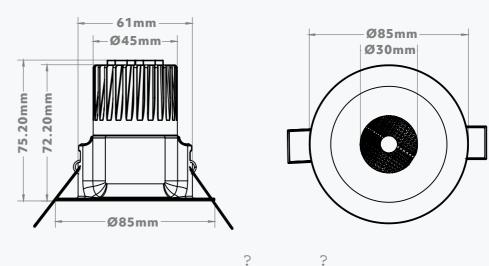
#### **TECHNICAL SPECIFICATIONS**

Channels 4Ch
Wattage 4.8W
Input Current 350mA
IP Rating IP20
LED Type RGBW
Housing Cut Out 68mmØ (2.11/16")
Lens Options 15°/25°/40°
LED Connection RJ45
Lumen Output 280lm [RGBW]
Operating Temp Range -20 to 50 °C


### **CONNECTIONS**

CAT5 RJ45 Cables will be required for this product.

### **DIMENSIONS**



### **OPTIONAL STATIC GIMBAL HOUSING**



LED DOWNLIGHTS - CS4



**AVAILABLE COLOURS** 

316 STAINLESS STEEL

### **IP67 COLOUR SOURCE 4**

### CC LED DOWNLIGHT

The Colour Source 4 sets the bar for lighting excellence, with a high performance mix-at-source multi-chip LED housed in a precision engineered anodised aluminium housing and 316 Stainless Steel bezel, perfect for exterior applications.

The lighting professionals' downlight of choice.

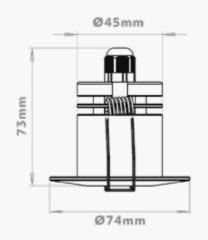
Product Code: CS4-DL-IP- RGBW / RGBA

Compatible With: LUD 48, LUD 192

#### **TECHNICAL SPECIFICATIONS**

Channels 4Ch
Wattage 4.8W
Input Current 350mA
IP Rating IP67
LED Type RGBW
Housing Cut Out 45mmØ
Lens Options 15°/25°/40°
LED Connection RJ45
Lumen Output 284lm [RGBW] / 227lm [RGBA]
Operating Temp Range -20 to 50 °C

#### **DIMENSIONS**





### **OPTIONAL LENSES**



Our lens options are:

15°: Narrow Beam Angle 25°: Medium Beam Angle 40°: Wide Beam Angle









WHITE GREY BLACK

### **COLOUR SOURCE 16**

### CC LED DOWNLIGHT

The Colour Source 16 is our most powerful downlight, with four high performance mix-at-source multi-chip LEDs, providing a homogeneous and powerful wash of colour.

Product Code: CS16-DL- RGBW / RGBA

Compatible With: LUD 48, LUD 192

#### **TECHNICAL SPECIFICATIONS**

Channels **4Ch** Wattage 19.2W Input Current 350mA IP Rating **IP50** LED Type **RGBW** Housing Cut Out 160mmØ Lens Options 15°/25°/40°

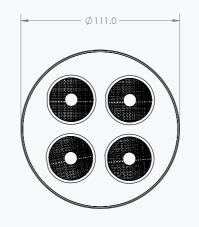
Lumen Output 1,136lm [RGBW] / 908lm [RGBA] Operating Temp Range -20 to 50 °C

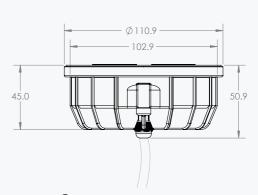
LED Connection RJ45

### **OPTIONAL ACCESSORIES**

T-Piece Connector **RJ45** Gimbal Tiltable

### **DIMENSIONS**





### OPTIONAL TILTABLE GIMBAL HOUSING

**GLOSS WHITE** 





### **IP67 COLOUR SOURCE 16**

### CC LED DOWNLIGHT

The Colour Source 16 is our most powerful downlight, with four high performance mix-at-source multi-chip LEDs, providing a homogeneous and powerful wash of colour, and now with IP67 protection for wet environments.

Product Code: CS16-DL-IP- RGBW / RGBA

Compatible With: LUD 48, LUD 192

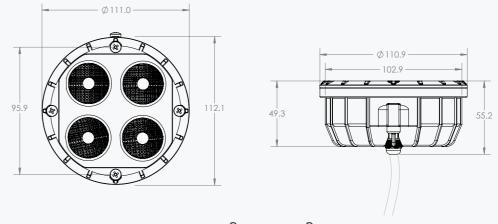
#### **TECHNICAL SPECIFICATIONS**

Channels 4Ch
Wattage 19.2W
Input Current 350mA
IP Rating IP67
LED Type RGBW
Housing Cut Out 160mmØ
Lens Options 15°/25°/40°
LED Connection RJ45
Lumen Output 1,136lm [RGBW] / 908lm [RGBA]
Operating Temp Range -20 to 50 °C

### **OPTIONAL ACCESSORIES**

T-Piece Connector **RJ45**Gimbal **Tiltable** 

### **DIMENSIONS**



OPTIONAL WALL BRACKET



## LED INGROUNDS

Ingress-protected inground fixtures, ranging from recessed marker lights to impressive up lights, the inground range has the tool to take on those projects where a recessed solution is required.



S/STEEL

16



### **COLOUR SOURCE 1**

### **CC LED INGROUND**

The CS1 might be small, but it is powerful.

One high performance LED thermally managed and housed in a precision engineered IP67 rated anodised aluminium housing.

With 316 stainless steel bezel, this fitting is perfect for step illumination inside or out.

Product Code: CS1-IGM-R/G/B/A/CW/NW/WW

#### **TECHNICAL SPECIFICATIONS**

Channels 1Ch Wattage 1.2W IP Rating IP67 LED Type Single Colour Housing Cut Out 32mmØ

Housing Anodised Aluminium Bezel 316 Stainless Steel

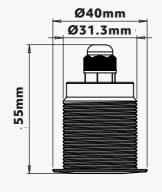
LED Connection 2 Core

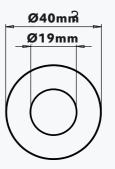
Lumen Output 67lm[R], 120lm[G], 29lm[B], 73lm[A], 154lm[CW], 146lm [WW] Operating Temp Range -20 to 50 °C

### **OPTIONS**

Polycarbonate Clear [8°/25°] Polycarbonate Frosted

#### **DIMENSIONS**





?

### **SINGLE COLOUR OPTIONS**

**RED** GREEN **BLUE** AMBER W/WHITE WHITE C/WHITE

















S/STEEL



### **COLOUR SOURCE 4**

### **CC LED INGROUND**

Our CS4 Inground encases the same technology of our popular Colour Source 4 downlights into an IP67 rated anodised aluminium housing with 316 stainless steel bezel.

Perfect for external deck lighting.

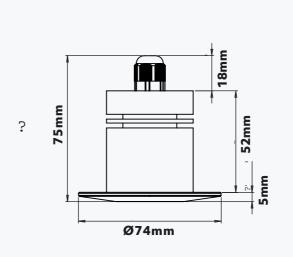
Product Code: CS4-IGM- RGBW / RGBA

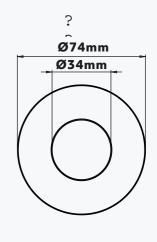
Compatible With: LUD 48, LUD 192

#### **TECHNICAL SPECIFICATIONS**

Channels 4Ch
Wattage 4.8W
Input Current 350mA
IP Rating IP67
LED Type RGBW
Housing Cut Out 45mmØ
Lens Options 15°/25°/40°
LED Connection RJ45
Lumen Output 284Im [RGBW] / 227Im [RGBA]
Operating Temp Range -20 to 50 °C

### **DIMENSIONS**





### **OPTIONAL LENSES**



Our lens options are:

15°: Narrow Beam Angle25°: Medium Beam Angle40°: Wide Beam Angle







24

WHITE GREY BLACK

### **TILT COLOUR SOURCE 16**

### **CC LED INGROUND**

This Inground encases the same technology of our powerful Colour Source 16 downlights into an IP67 recessed inground housing with a stainless steel bezel.

Perfect for external applications where a powerful wash is required.

Product Code: CS16-TIG- RGBW / RGBA

Compatible With: LUD 48, LUD 192

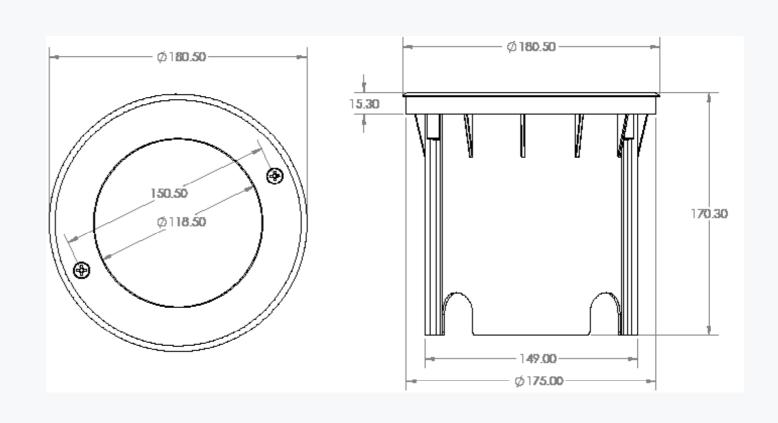
### **TECHNICAL SPECIFICATIONS**

Channels 4Ch Wattage 19.2W Input Current 350mA IP Rating IP67 LED Type **RGBW** Housing Cut Out 170(D) x 149(W)mmØ Lens Options 15°/25°/40° LED Connection RJ45 Lumen Output 1,136lm [RGBW] / 908lm [RGBA] Operating Temp Range -20 to 50 °C

### **OPTIONAL ACCESSORIES**

T-Piece Connector **RJ45** 

### **DIMENSIONS**





## **LED BATONS**





### **LEDION ULTRA OPTIC**

### CC LED BATON

Perfect for wall grazing and other applications where high power linear light is required, the optic Ledion Ultra strip provides a high power multi-source linear wash.

Housed in a robust anodised aluminium extrusion and available with an IP65 polycarbonate housing.

Product Code: LUS400/800/1200 - OP- [IP] - RGBW / RGBA

Compatible With: LUD 48, LUD 192

#### **TECHNICAL SPECIFICATIONS**

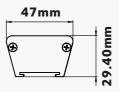
Channels 4Ch
Wattage 19.2W (400), 38.4W (800), 57.6W (1200)
IP Rating IP40
Input Current 350mA
LED Type RGBW
LED Connection RJ45

Lens Options 8°/25°/25° x 8°
Housing Options Anodised Aluminium

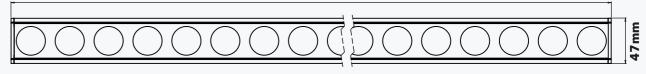
Lumen Output 3,700lm/M [RGBW] / 2,890lm/M [RGBA]

Operating Temp Range -20 to 50 °C

#### **DIMENSIONS**



Available Lengths (400mm, 800mm, 1200mm)




#### **OPTIONAL LENSES**



Our lens options are:

8°: Narrow Beam Angle 25°: Medium Beam Angle

 $25\,^{\circ}$  x  $8\,^{\circ}$  : Eliptical Beam Angle




## **LED WASH LIGHTS**

Illuminate the Skyline with our range of external grade wash lights, giving lighting professionals the tools to add colour to a wide range of applications.





37







WHITE GREY BLACK

**SKYLINE 4** 

CC LED WASH LIGHT

Packing a powerful colour mix at source with the latest in multi-chip LED technology neatly packed into and thermally managed by an IP40 rated aluminium housing.

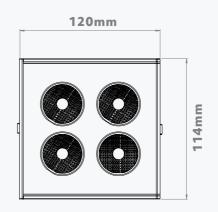
Making this fitting suitable for a wide variety of applications.

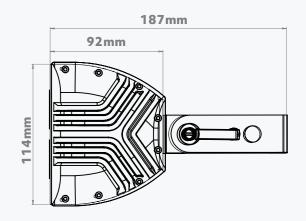
Compatible With: 350mA DMX Driver

#### **TECHNICAL SPECIFICATIONS**

Channels **4Ch** Wattage 19.2W Input Current 350mA Environment **Dry Use Only** LED Type **RGBW** Housing Options Grey / White / Black Lens Options 15°/25°/40° LED Connection **RJ45** Lumen Output 1120lm [RGBW] Operating Temp Range -20 to 50 °C

### **DIMENSIONS**





?



### **SKYLINE 8**

### CC LED WASH LIGHT

Packing a powerful colour mix at source with the latest in multi-chip LED technology.

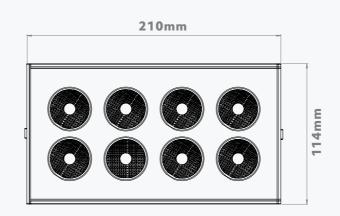
It is neatly packed into and thermally managed by an IP40 rated aluminium housing, making this fitting suitable for a wide variety of applications.

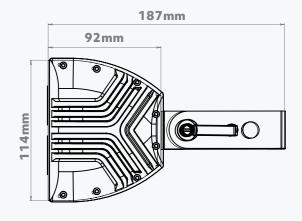
Compatible With: 350mA DMX Driver

#### **TECHNICAL SPECIFICATIONS**

Channels 4Ch
Wattage 38.4W
Input Current 350mA
Environment Dry Use Only
LED Type RGBW
Housing Options Grey / White / Black
Lens Options 15°/25°/40°
LED Connection RJ45
Lumen Output 2240lm [RGBW]
Operating Temp Range -20 to 50 °C

### **DIMENSIONS**





?



### **SKYLINE 12**

### CC LED WASH LIGHT

Packing a powerful colour mix at source with the latest in multi-chip LED technology.

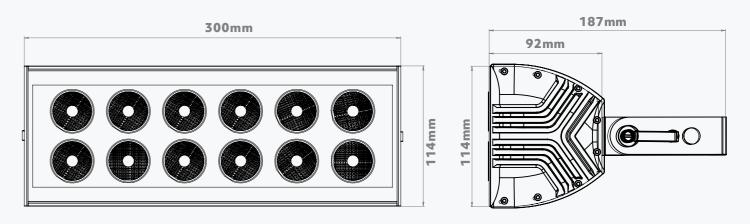
It is neatly packed into and thermally managed by an IP40rated aluminium housing, making this fitting suitable for a wide variety of applications.

Compatible With: 350mA DMX Driver

#### **TECHNICAL SPECIFICATIONS**

Channels 4Ch
Wattage 57.6W
Input Current 350mA
Environment Dry Use Only
LED Type RGBW
Housing Options Grey / White / Black
Lens Options 15°/25°/40°
LED Connection RJ45
Lumen Output 3360lm [RGBW]
Operating Temp Range -20 to 50 °C

#### **DIMENSIONS**



?









WHITE GREY BLACK

### **SKYLINE ROUND 8**

### CC LED WASH LIGHT

- High powered White
- RGB color change modes
- Low energy consumption
- Multiple beam options
- Smooth dimming curve
- Silent convection cooling
- Aluminium extruded housing
- Wall & Ceiling mount orientation
- TV camera safe 430Hz
- 40W (MAX) color change mode
- Continuous duty cycle
- Includes 1.5 meter RJ45
- Made in the UK
- IECCC compliant

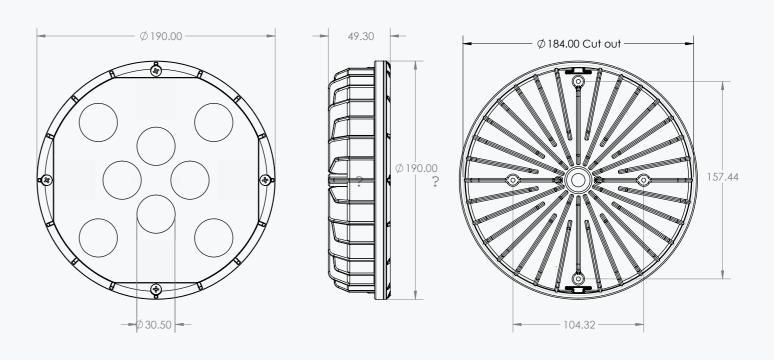
Compatible With: 350mA DMX Driver

#### **TECHNICAL SPECIFICATIONS**

Channels **4Ch** Wattage 40W Input Current 350mA Environment Indoor/Outdoor Forward Voltage 16VF Cycle Rate **430Hz** LED Type **RGBW** LED Connection **RJ45** Housing Options Grey / White / Black Lens Options 10°/15°/25°/40° LED Quantity 8 Lumen Output 1,136lm [RGBW] Operating Temp Range -20 to 50 °C

?

### **DIMENSIONS**





### **SKYLINE ROUND 12**

### CC LED WASH LIGHT

• High powered White

WHITE GREY BLACK

- RGB color change modes
- Low energy consumption
- Multiple beam options
- Smooth dimming curve
- Silent convection cooling
- Aluminium extruded housing
- Wall & Ceiling mount orientation
- TV camera safe 430Hz
- 60W (MAX) color change mode
- Continuous duty cycle
- Includes 1.5 meter RJ45
- Made in the UK
- IECCC compliant

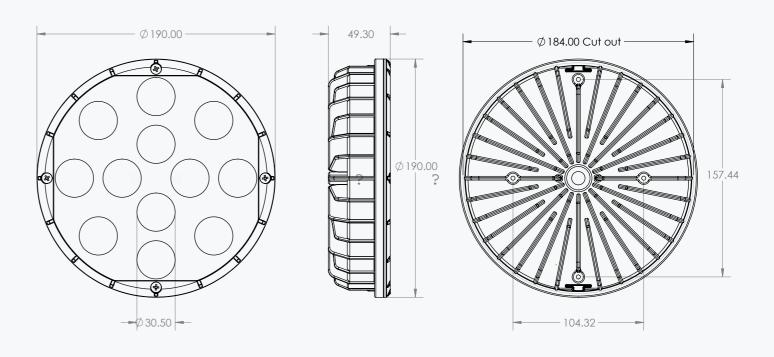
Compatible With: 350mA DMX Driver

#### **TECHNICAL SPECIFICATIONS**

Channels 4Ch
Wattage 60W
Input Current 350mA
Environment Indoor/Outdoor
Forward Voltage 16VF
Cycle Rate 430Hz
LED Type RGBW
LED Connection RJ45
Housing Options Grey / White / Black
Lens Options 10°/15°/25°/40°
LED Quantity 12
Lumen Output 1,136Im [RGBW]
Operating Temp Range -20 to 50 °C

?

### **DIMENSIONS**



### CONSTANT CURRENT DRIVERS - LUD48



### **LEDION ULTRA DRIVE 48**

### CC LED DMX DRIVER

Driver technology doesn't come any more tested than the LUD48, with over 15 years in the field to back it up, this DMX driver will keep your 350mA LED lighting running... and running... and running.

Product Code: LUD48-D

### **TECHNICAL SPECIFICATIONS**

Output Current 350mA

LED Outputs 1

Max Voltage 48V

Power Consumption 60W

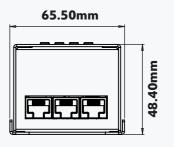
Channels 1-4Ch (RGB[W])

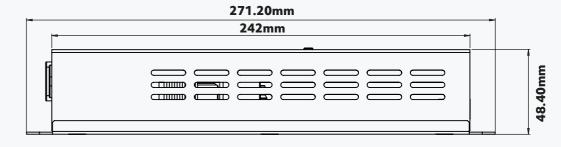
Power Input Mains 100-240VAC

Data & LED Connections RJ45

Operating Temp Range -20°to 50 °C

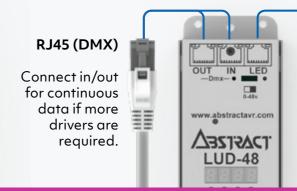
#### **DIMENSIONS**






#### **CONNECTIONS**





RJ45 (LED)

Connect to desired LED unit.



### **LEDION ULTRA DRIVE 192**

### CC LED DMX DRIVER

Utilising the proven technology of the ledion ultra 48, with over 15 years in the field to back it up, this DMX driver will safely power & control more of your 350mA LED from one driver unit.

Product Code: LUD192-D

### **TECHNICAL SPECIFICATIONS**

Output Current 350mA

LED Outputs 4

Max Voltage 48V

Power Consumption 240W

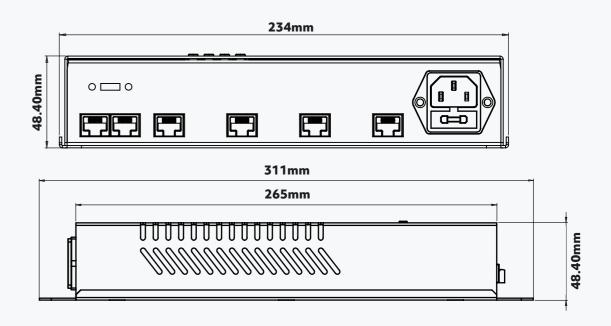
Channels 1-16Ch (RGB[W])

Power Input Mains 100-240VAC

Data & LED Connections RJ45

Operating Temp Range -20° to 50 °C

#### **DIMENSIONS**







## **QDS RANGE**

24V INTEGATED LED DRVERS

Designed to work with 24v RGB and RGBW LED strip: Power up to 300% more linear meters per watt; experience super smooth 16bit dimming; control RGB colour & CCT from 2300-7000k; all from the most intelligent DMX driver range on the market.

Colour like no other. With pioneering power balance technology, combined with all new 16bit technology and tuneable white control, our new driver is capable of producing an incomprehensible and unrivalled

#### **TUNEABLE WHITE**

Begin with RGBW-3000k LED and adjust colour temperature from 2300-7000k directly from the driver. This can be set as your desired White in 4 channel mode, or set driver to 5ch mode for R,G,B, Tuneable White control via DMX

## **16**BIT

#### **SMOOTH DIMMING**

Experience super smooth dimming with 65,000 dimming steps from 0-100% in 16bit mode, or simulate the same dimming performance in 8bit fade mode without the need for a 16bit controller. (Standard 8bit mode available too)

#### **POWER BALANCE MODE**

Our unique power balancing technology ensures that all colours are driven equally for even output across primary, secondary and tertiary colours. Resulting in lower energy consumption, with up to 300% more linear meters driven per watt, and increased longevity.



### CV LED DMX DRIVER

### Designed to work with 60 LED per meter RGB/W SMD5050 LED

Ideal for home cinema rooms, kitchens, bars. This driver is perfect for taking care of those small projects where up to 15 meters of colour change LED strip needs powering.

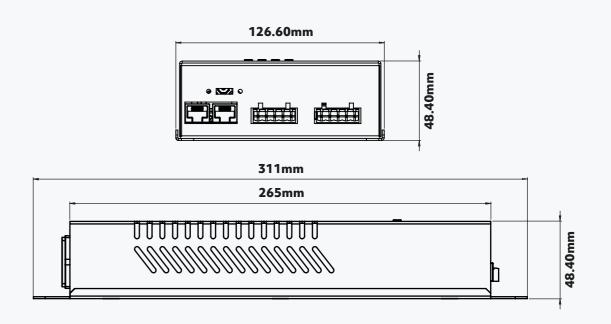
With super smooth 16bit dimming and unrivalled RGB + tuneable white control, welcome to the most advanced DMX driver technology on the market.

**Product Code: QDS-75** 

### **TECHNICAL SPECIFICATIONS**

Voltage 24V
LED Outputs 2
Output Current 5A Per Channel
Power Consumption 75W
Channels 1-8Ch (RGB[W]x2)
Power Input Mains 110-240VAC
Data Connections 3 Pin XLR / RJ45
LED Connection 5 Pin Pheonix Connector
Operating Temp Range -20° to 50°C

#### **DIMENSIONS**



#### CONNECTIONS



55



### CV LED DMX DRIVER

### Designed to work with 60 LED per meter RGB/W SMD5050 LED

With twice the power of its predecessor, start to take on multiple rooms of colour change LED strip from a single driver unit, driving up to 30 meters across up to two controllable zones.

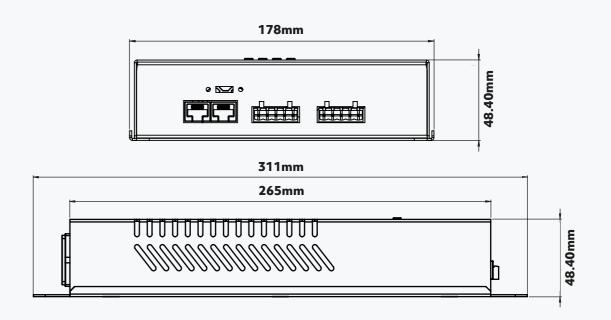
Experience lighting at its best with super smooth 16bit dimming and RGB + tuneable white control, from the most advanced DMX driver technology on the market.

**Product Code: QDS-150** 

### **TECHNICAL SPECIFICATIONS**

Voltage 24V
LED Outputs 2
Output Current 5A
Power Consumption 150W
Channels 1-8Ch (RGB[W]x2)
Power Input Mains 110-240VAC
Data Connections 3 Pin XLR / RJ45
LED Connection 5 Pin Pheonix Connector
Operating Temp Range -20° to 50°C

#### **DIMENSIONS**







### CV LED DMX DRIVER

### Designed to work with 60 LED per meter RGB/W SMD5050 LED

Make medium sized installations simple. With up to four zones of control and up to 60M of colour change LED strip all powered from one intelligent box.

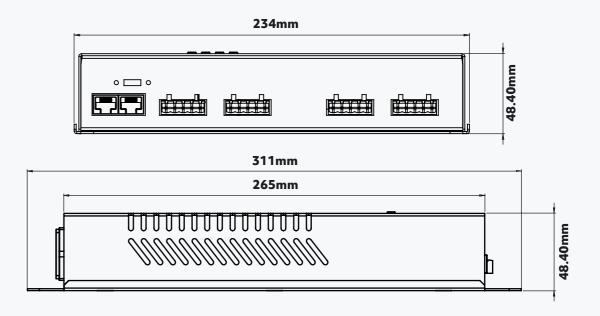
A premium quality product, with super smooth 16bit dimming and unrivalled RGB + tuneable white control, this is the most advanced DMX driver technology on the market.

**Product Code: QDS-320** 


### **TECHNICAL SPECIFICATIONS**

Voltage 24V
LED Outputs 4
Output Current 5A
Power Consumption 320W
Channels 1-16Ch (RGB[W]x4)
Power Input Mains 110-240VAC
Data Connections 3 Pin XLR / RJ45
LED Connection 5 Pin Pheonix Connector
Operating Temp Range -20° to 50°C

#### **DIMENSIONS**







### CV LED DMX DRIVER

### Designed to work with 60 LED per meter RGB/W SMD5050 LED

For those larger installations, power upto eight zones of control and up to 120M of colour change LED strip all taken care of from one powerhouse of quality driving technology.

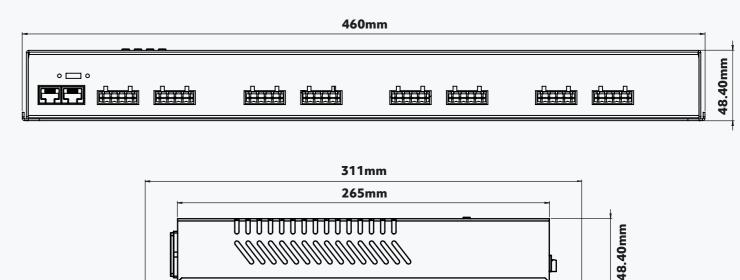
A premium product with super smooth 16bit dimming and unrivalled RGB + tuneable white control, ready to make light work of big projects.

**Product Code: QDS-640** 

#### **TECHNICAL SPECIFICATIONS**

Voltage 24V
LED Outputs 8
Output Current 5A
Power Consumption 640W
Channels 1-32Ch (RGB[W]x8)
Power Input Mains 110-240VAC
Data Connections 3 Pin XLR / RJ45
LED Connection 5 Pin Pheonix Connector
Operating Temp Range -20° to 50°C

#### **DIMENSIONS**







WHITE BRUSHED BLACK

### **LEDION ULTRA CONTROLLER 02**

### **DMX CONTROLLER**

With the ability to select a static colour, select & control speed of colour fade, control brightness, the ledion ultra controller is the most user friendly way of taking control of a single zone of RGBW LED.

### **TECHNICAL SPECIFICATIONS**

Voltage 12V-48V

DMX Channels 64

Material Stainless Steel

Controller Buttons 4 multifunction buttons with display screen

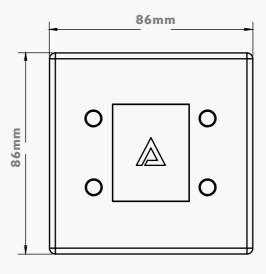
Canability ODS Pance / LUD Pance / Any DMX Unit

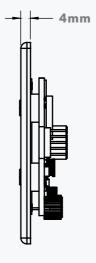
Capability QDS Range / LUD Range / Any DMX Unit
Power Input DC Power Via Drivers/Power Supplies


Mounting Single Pattress Box

Controller Connection 4 Pin Phoenix Connector


#### **DIMENSIONS**







65



### **FLEXIBLE ULTRA POWER WHITE 12W**

### CV LED FLEXIBLE STRIP

Cuttable, stickable, reliable, ultra power White flexible LED with 60 high efficiency LEDs per meter will provide an ultra bright and uniformed linear White light.

Designed for ease of installation and for peace of mind with high reliability as a must.

Product Code: MF-UP- WW / NW / CW - [IP]

#### **TECHNICAL SPECIFICATIONS**

Voltage **24V**LED's Per Meter **60**LED Type **SMD2835** 

Power Consumption 12W/M

Channels 1Ch [WW] [NW] [CW]

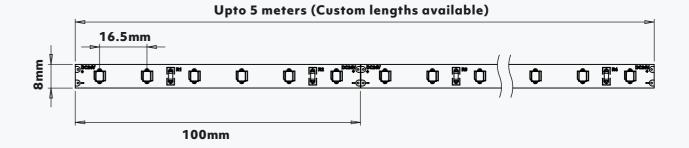
IP Rating IP20

Cutting Points 100mm

Lumen Output 1,608lm/M[WW], 1,680lm/M [NW], 1,608lm/M [CW]

Operating Temp Range -20 to 50 °C

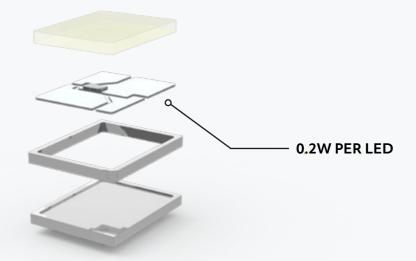
#### **DIMENSIONS**



### **LED TECHNOLOGY**

#### **SMD2835 WHITE LED**

The SMD2835 is the most efficient White SMD technology, with a higher lumen output per watt and unrivalled epistar quality,





### **COB LED STRIP 18W**

### CV LED FLEXIBLE STRIP

Cuttable, stickable, reliable, spotless flexible LED with high density COB technology, will provide an ultra bright and continuous line of light.

Designed for ease of installation and for peace of mind with high reliability as a must.

Product Code: SF-MP-WW/NW/CW/R/G/B/A/P-[IP]

### **TECHNICAL SPECIFICATIONS**

Voltage **24V** LED's Per Meter **60** 

LED Type COB Chip On Board

Power Consumption 10W/M

Channels 1Ch [WW] [NW] [CW] [R] [G] [B] [A] [P]


IP Rating **IP33** 

Cutting Points **45mm** 


Lumen Output 700lm/M[WW], 800lm/M [NW], 900lm/M [CW]

Operating Temp Range -20 to 50 °C

#### **DIMENSIONS**



### **COLOURS**





### FLEXIBLE HIGH POWER SINGLE 14.4W

### CV LED FLEXIBLE STRIP

Cuttable, stickable, reliable, high power single colour flexible LED with 60 high power LEDs per meter will provide a bright and uniformed linear light.

Designed for ease of installation and for peace of mind with high reliability as a must.

Product Code: MF-HP- R/G/B/A/WW/NW/CW-[IP]

#### **TECHNICAL SPECIFICATIONS**

Voltage 24V

LED's Per Meter 60

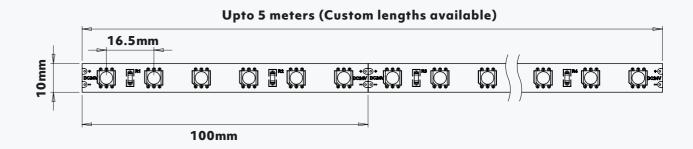
LED Type SMD5050

Power Consumption 14.4W/M

Channels 1Ch [R] [G] [B] [A] [2700K-6500K]

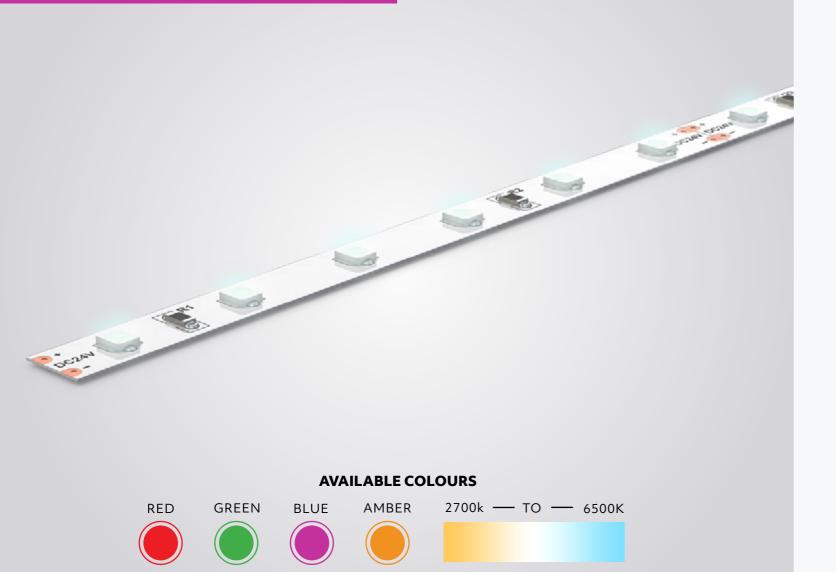
IP Rating IP20
Cutting Points 100mm
Operating Temp Range -20°to 50 °C

#### **DIMENSIONS**



### **LED TECHNOLOGY**





## FLEXIBLE STANDARD POWER 4.8W

## CV LED FLEXIBLE STRIP

Cuttable, stickable, reliable, standard power single colour flexible LED with 60 LEDs per meter, is perfect to achieve a subtle glow to define an area or feature.

Designed for ease of installation and for peace of mind with high reliability as a must.

Product Code: MF-SP- R/G/B/A/WW/NW/CW-[IP]

#### **TECHNICAL SPECIFICATIONS**

Voltage **24V** LED's Per Meter **60** LED Type **SMD3528** 

Power Consumption 4.8W/M

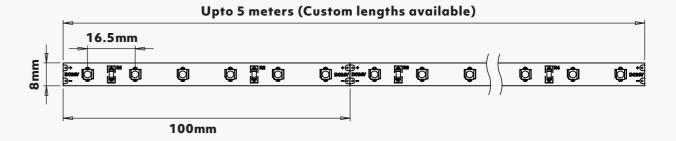
Channels 1Ch [R] [G] [B] [A] [2700K-6500K]

IP Rating IP20

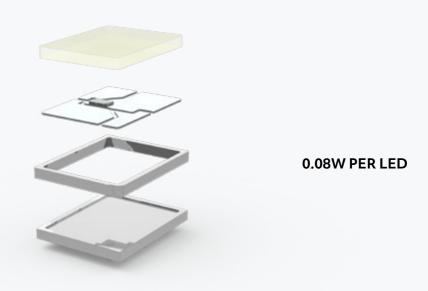
Cutting Points 100mm


Operating Temp Range -20° to 50 °C

#### **DIMENSIONS**



#### **LED TECHNOLOGY**





## FLEXIBLE RGBW LED TAPE 19.2W/M

## CV LED FLEXIBLE STRIP

Cuttable, stickable, reliable, high power colour changing flexible LED with dedicated White. Perfect for vivid colour mixes with 60 LEDs per meter for a bright and uniformed linear output.

Designed for ease of installation and for peace of mind with high reliability as a must.

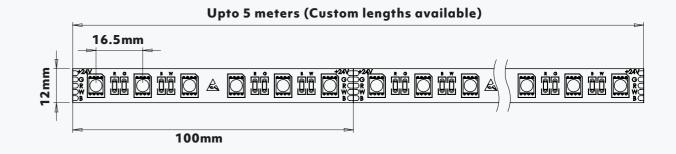
Product Code: QF-HP-RGBW - [IP]

**AVAILABLE COLOUR MIX** 

#### **TECHNICAL SPECIFICATIONS**

Voltage 24V
LED's Per Meter 60
LED Type SMD5050
Power Consumption 19.2W/M
Channels 4Ch (RGB[W])
IP Rating IP20
Cutting Points 100mm
Lumen Output 1,440lm/M [RGBW]
Operating Temp Range -20 to 50°C

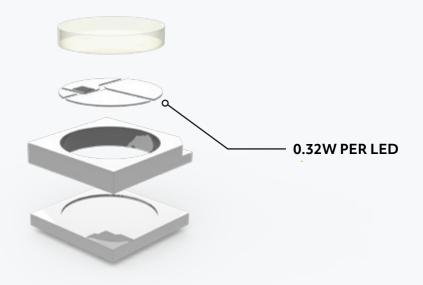
#### **DIMENSIONS**




#### **LED TECHNOLOGY**

#### SMD5050 RGBW LED

Utilising brand new 4 channel mix-at-source technology this RGBW chip is the most powerful yet.





## FLEXIBLE RGB LED TAPE 14.4W/M

## CV LED FLEXIBLE STRIP

Cuttable, stickable, reliable, high power colour changing flexible LED, perfect for vivid colour mixes with 60 LEDs per meter for a bright and uniformed linear output.

Designed for ease of installation and for peace of mind with high reliability as a must.

Product Code: TF-HP-RGB - [IP]

#### **TECHNICAL SPECIFICATIONS**

Voltage 24V

LED's Per Meter 60

LED Type SMD5050

Power Consumption 14.4W/M

Channels 3Ch (RGB)

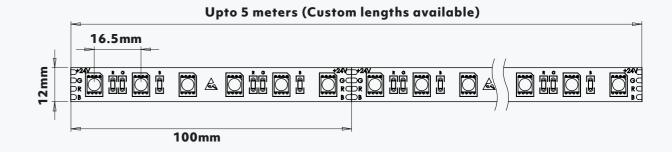
IP Rating IP20

Cutting Points 100mm

Lumen Output 980lm/M [RGB]

Operating Temp Range -20 to 50°C

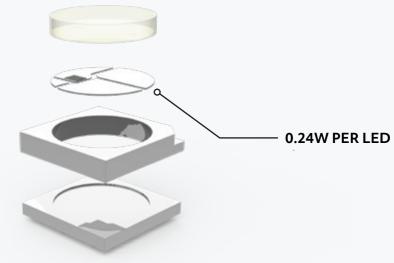
#### **DIMENSIONS**



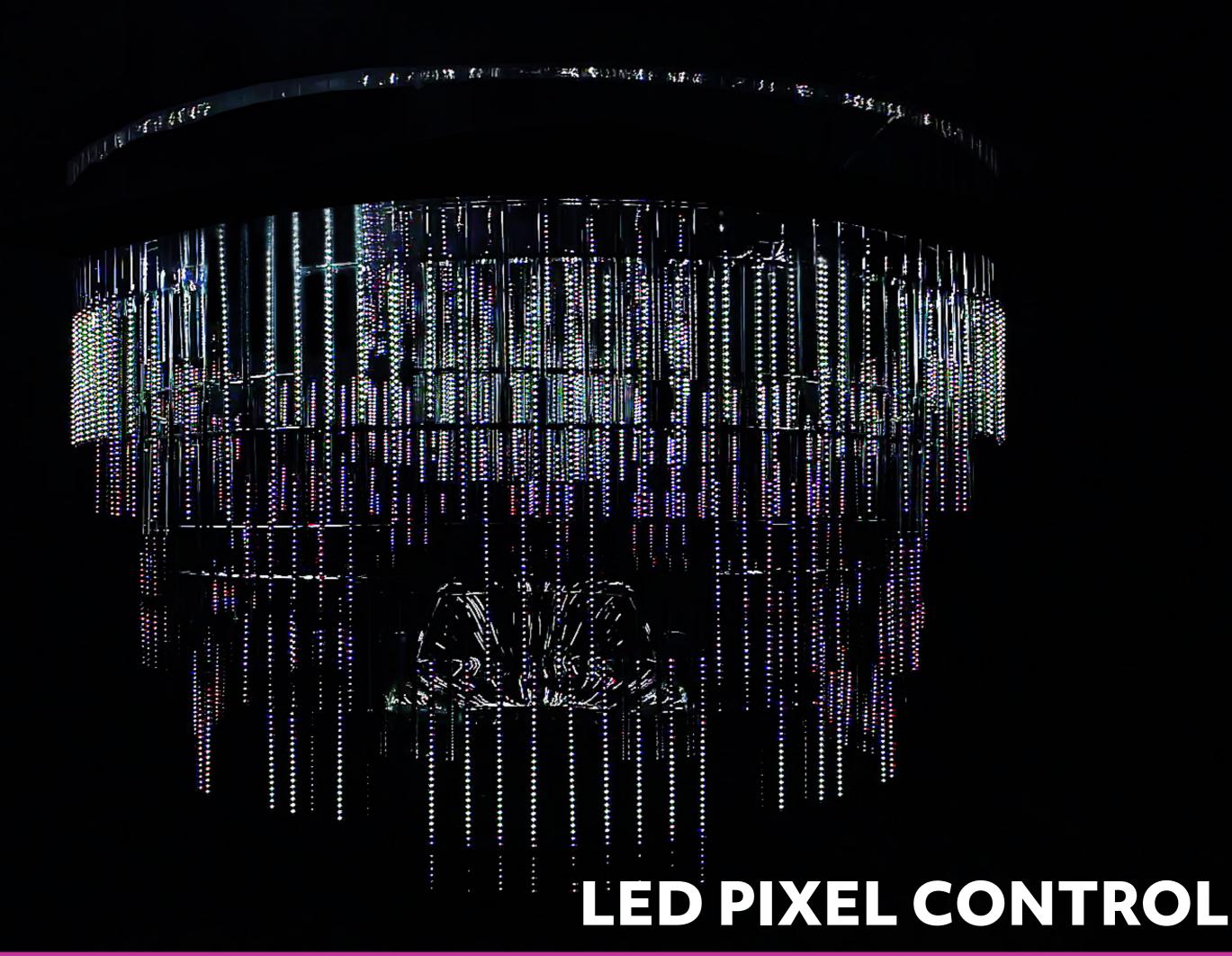
#### **LED TECHNOLOGY**

#### SMD5050 RGB LED

High quality epistar LED chip, with high output and vivd colour rendering.







## STANDARD POWER 30 LED/M 5V

## PIXEL LED FLEXIBLE STRIP

Cuttable, stickable, reliable... addressable! 30LED/M colour changing flexible pixel LED, enabling you to get creative with vivid colours and individual LED pixel control.

Designed for ease of installation and for peace of mind with high reliability as a must.

Product Code: PF-SP- RGB / RGBW -5V- [IP]

#### **TECHNICAL SPECIFICATIONS**

Voltage **5V** LED's Per Meter **30** LED Type **SMD5050** 

Power Consumption 7.2W/M [RGB] / 9.6W/M [RGBW]

Channels 3Ch [RGB] / 4Ch [RGBW] per pixel

IP Rating IP20

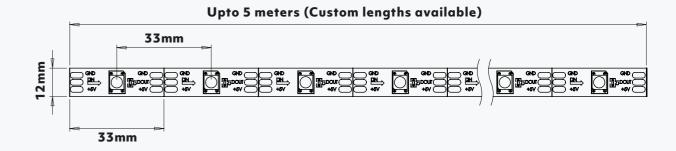
Cutting Points 33mm

Controllable Pixels 1 LED = 1 Pixel

Lumen Output 490lm/M [RGB] / 720lm/M [RGBW]

Operating Temp Range -20° to 50°C

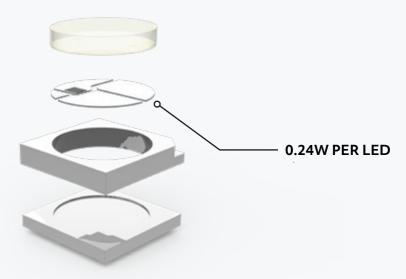
#### **DIMENSIONS**



#### **LED TECHNOLOGY**

#### SMD5050 RGB LED

High quality epistar LED chip, with high output and vivd colour rendering, paired with onboard IC processor for pixel addressing.



**AVAILABLE COLOUR MIX** 



## HIGH POWER 60 LED/M 5V

## PIXEL LED FLEXIBLE STRIP

Cuttable, stickable, reliable... addressable! 60LED/M colour changing flexible pixel LED, enabling you to get creative with high output, vivid colours and individual LED pixel control.

Designed for ease of installation and for peace of mind with high reliability as a must.

Product Code: PF-HP- RGB / RGBW -5V- [IP]

#### **TECHNICAL SPECIFICATIONS**

Voltage **5V**LED's Per Meter **60**LED Type **SMD5050** 

Power Consumption 14.4W/M [RGB] / 19.2W/M [RGBW]

Channels 3Ch [RGB] / 4Ch [RGBW] per pixel

IP Rating **IP20** 

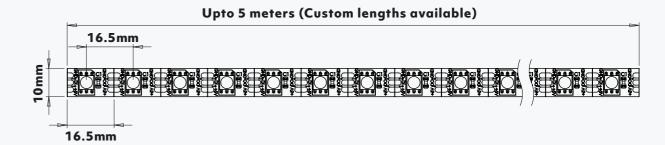
Cutting Points 33mm

Controllable Pixels 1 LED = 1 Pixel

Lumen Output 980lm/M [RGB] / 1,440lm/M [RGBW]

Operating Temp Range -20° to 50°C

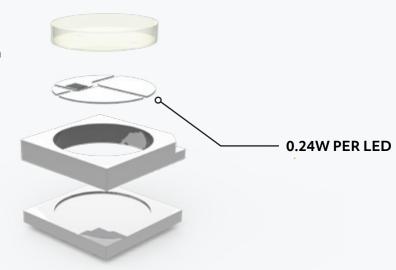
#### **DIMENSIONS**




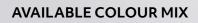
#### **LED TECHNOLOGY**


#### SMD5050 RGB LED

High quality epistar LED chip, with high output and vivd colour rendering, paired with onboard IC processor for pixel addressing.









## **STANDARD POWER 30 LED/M 12V**

## PIXEL LED FLEXIBLE STRIP

Cuttable, stickable, reliable... addressable! 30LED/M colour changing flexible pixel LED, enabling you to get creative with vivid colours and pixel control over every 3 LEDs.

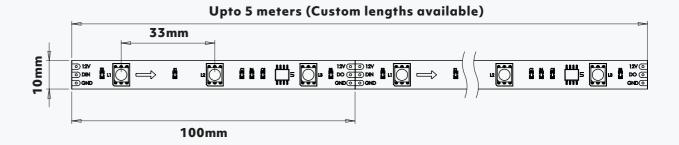
Designed for ease of installation and for peace of mind with high reliability as a must.

Product Code: PF-SP-RGB-12V- [IP]

#### **TECHNICAL SPECIFICATIONS**

Voltage 12V
LED's Per Meter 30
LED Type SMD5050
Power Consumption 7.2W/M
Channels 3Ch Per Pixel [RGB]
IP Rating IP20
Cutting Points 100mm
Controllable Pixels 3 LED = 1 Pixel
Lumen Output 490lm/M [RGB]
Operating Temp Range -20° to 50°C

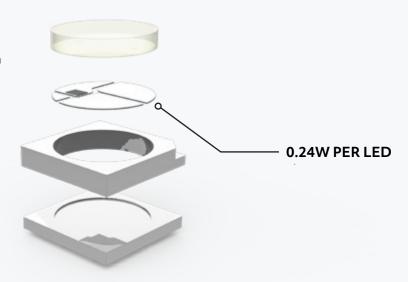
#### **DIMENSIONS**




#### **LED TECHNOLOGY**

#### SMD5050 RGB LED

High quality epistar LED chip, with high output and vivd colour rendering, paired with onboard IC processor for pixel addressing.





**AVAILABLE COLOUR MIX** 



## MEDIUM POWER 60 LED/M 12V

## PIXEL LED FLEXIBLE STRIP

Cuttable, stickable, reliable... addressable! 60LED/M colour changing flexible pixel LED, enabling you to get creative with high output, vivid colours and pixel control over every 3 LEDs.

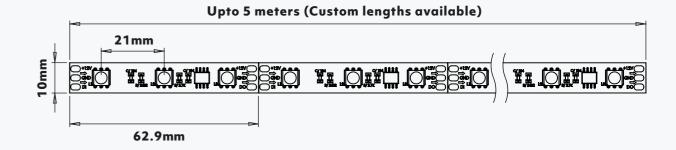
Designed for ease of installation and for peace of mind with high reliability as a must.

Product Code: PF-HP-RGB-12V- [IP]

#### **TECHNICAL SPECIFICATIONS**

Voltage 12V
LED's Per Meter 60
LED Type SMD5050
Power Consumption 11.6W/M
Channels 3Ch Per Pixel [RGB]
IP Rating IP20
Cutting Points 63mm
Controllable Pixels 3 LED = 1 Pixel
Lumen Output 784lm/M [RGB]
Operating Temp Range -20° to 50°C

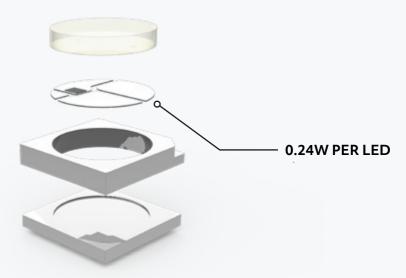
#### **DIMENSIONS**



#### **LED TECHNOLOGY**

#### SMD5050 RGB LED

High quality epistar LED chip, with high output and vivd colour rendering, paired with onboard IC processor for pixel addressing.





## **HUETUBE**

## **RGBW LED TUBE**

A perfectly diffused 300° surface or suspenion mountable light tube, the Hue-Tube is easy on the eye as a direct view product, ideal for creative retail displays, while bright enough to complement a general lighting scheme.

**Product Code: HUE-T-S** 

#### **TECHNICAL SPECIFICATIONS**

Voltage **5V/12V/24V**LED Per Meter **30/48/60/70**LED Type **SMD3528**LED **RGBW** 

Length Upto 2meters

Power Consumption 4.8W-19.2W per meter

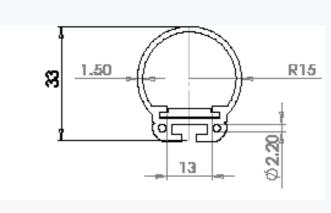
Channels 1Ch Single colour, 3Ch p/LED RGB, 4Ch p/LED RGBW

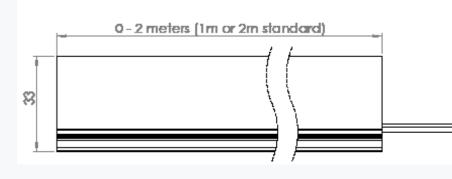
IP Rating IP20

Operating Temp Range -20° to 50°C

Mounting **Surface / Suspension** 

Construction **Polycarbonate** 







#### THIN SURFACE

Available Lengths: 1m, 2m

EXT-TS-2M



#### THIN RECESSED

Available Lengths: 1m, 2m

EXT-TR-2M



#### **DEEP SURFACE**

Available Lengths: 1m, 2m

EXT-DS-2M



#### **DEEP RECESSED**

Available Lengths: 1m, 2m

EXT-DR-2M



#### BENDABLE

Available Lengths: 1m, 2m

EXT-B-2M



#### CORNER

Available Lengths: 1m, 2m


EXT-C-2M




**SHOW LIGHTING** 

CANDI BAR
CANDI BLOX
XLITE PRO
XDRIVE LITE 4





# CANDI BAR





# CARDI BAR FLEXIBLE MOUNT OPTIONS

The Candi Blox has been designed to offer a variety of mounting options. Here you see, as a 6 way option (Candi Bar) on a 2m stand-alone pole.

As well as a dynamic array of 45 LED's, the overall height give you a greater visual and light projection experience.

This option is adequately suited for stage, TV, bars, clubs and the mobile DJ.

**Product Code: CANDIBAR** 

98

Compatible With: XDRIVE 4 LITE, XDRIVE 4 PRO

#### **TECHNICAL SPECIFICATIONS**

Voltage **5V** LED's **45 X 6 (270)** 

Wattage **15W M** 

LED Connection 4 PIN XLR

Channels Pixel Controlled

Lumens 326lm x 6 (1956lm)

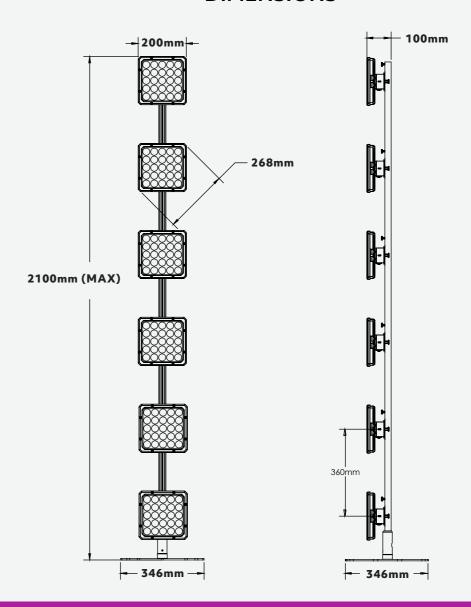
LED Type **RGBW** 

IP Rating IP20

Lens Options 10 / 15 / 40 Degree, Opal Diffused

Weight 16kg

Operating Temp Range -10 to 50C





# CANDI BLOX

Compact, captivating, creative, choice.

100 101



# CANDI BLOX

## ALL-ROUND LIGHT FROM A BLOX

The Candi Blox provides a compact and elegant 'eye candy' LED lighting system, featuring a central array of LED's surounded by an edge halo effect. High performance mix-at-source multi-chip LED. Manufactured in a precision engineered housing.

Product Code: CANDIBLOX

Compatible With: XDRIVE 4 LITE, XDRIVE 4 PRO

#### **TECHNICAL SPECIFICATIONS**

Voltage **5V** LED's **45** 

Wattage 15W (MAX)

LED Connection 4 PIN XLR

Channels Pixel Controlled

Lumens 326lm

LED Type **RGBW** 

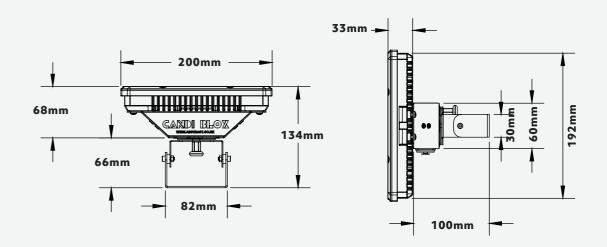
IP Rating IP20

Lens Options 10 / 15 / 40 Degree, Opal Diffused

Weight 1.5kg

Operating Temp Range -10 to 50C

#### **DIMENSIONS**



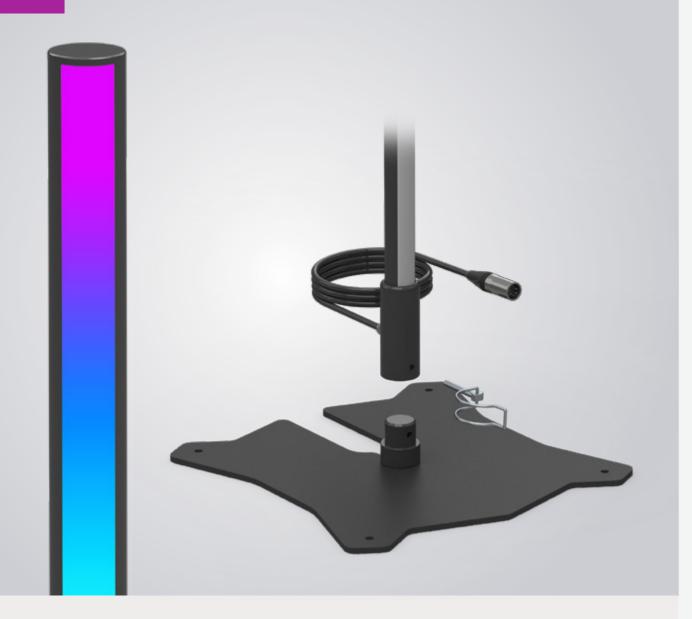
#### **MOUNTING OPTIONS**





# XLITE PRO

Peripheral light from a great height.



# XLITE PRO

## XLITE PRO Freestanding Pole 2M

The XLite sets the bar for lighting excellence, with a high performance mix-at-source multi-chip LED housed in a precision engineered anodised aluminium housing.

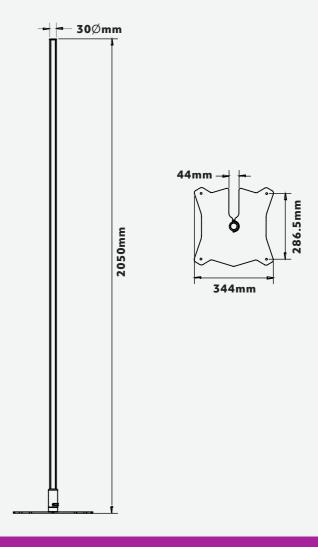
The lighting enthusiasts freestanding pole of choice.

**Product Code: XLITEPRO** 

Compatible With: XDRIVE 4 LITE, XDRIVE 4 PRO

#### **TECHNICAL SPECIFICATIONS**

Channels Pixel controlled
Wattage 30W
Input Current Constant Voltage 5V
IP Rating IP20
LED Type RGBW
Housing 35mm
Lens Options 160° Frost
LED Connection 4 PIN XLR
Lumen Output 300Im
Operating Temp Range -20 to 50 °C
Height 2000mm
LED lite length 1950mm
LED Pitch 14.2mm











Take control of your environment.





## XDRIVE LITE 4

## 4 Output Free Standing/Truss Mount Driver

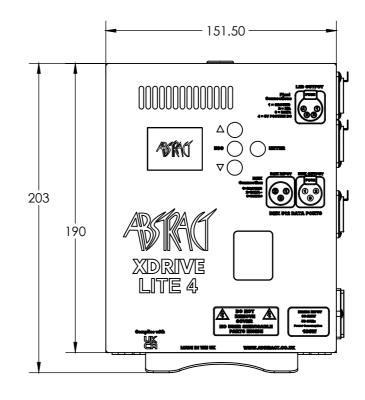
The XDRIVE LITE 4 drives further into the realms of dazzling receptive lighting effects. Using the latest Abstract PTTP Technology, it enhances the creation of movement and tempo from a static object.

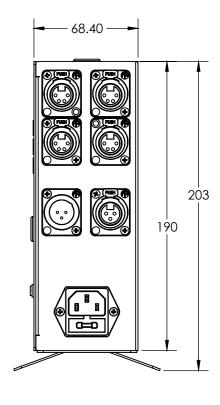
**Product Code: XDL-4** 

Compatible With: Candi Bar, Candi Blox, Xlite Pro

#### **TECHNICAL SPECIFICATIONS**

Voltage 5V
LED Outputs 4
Output Current 5A
Power Consumption 100W
Channels 36Ch Show Mode, 512 Pixel Map
Power Input Mains 110-240VAC
Data Connections 3 Pin XLR
LED Connection 4 Pin XLR
Mounting Free Standing / Truss Mount
Operating Temp Range -20° to 50°C









## XSTAND

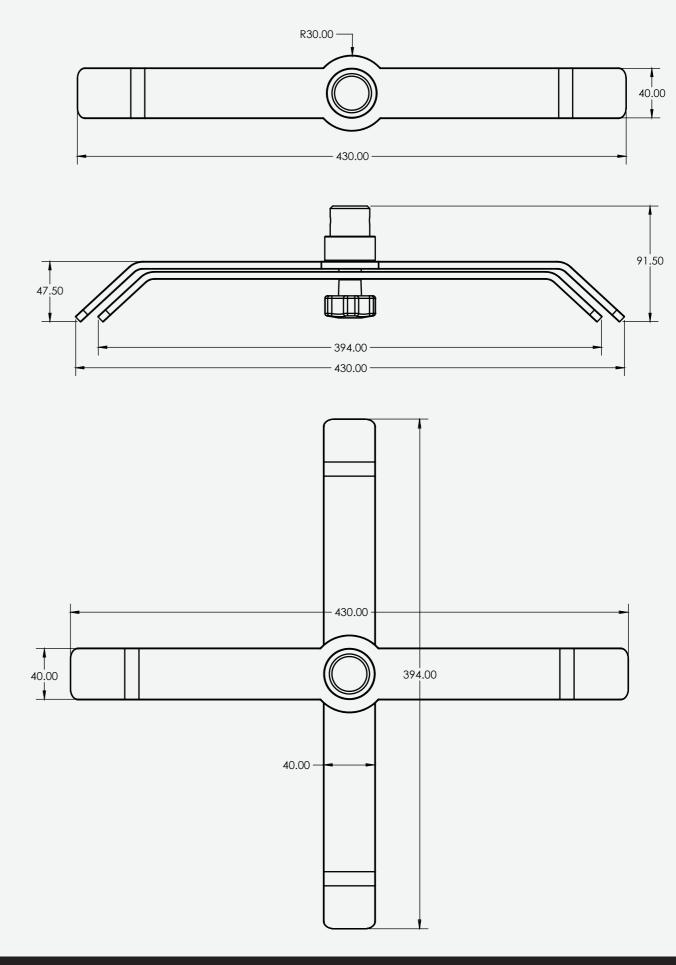
XSTAND quick set up for the XLITE PRO.

The XLite sets the bar for lighting excellence, with a high performance mix-at-source multi-chip LED housed in a precision engineered anodised aluminium housing.

The lighting enthusiasts freestanding pole of choice.

**Product Code: XSTAND** 

Compatible With: XLITE PRO



## CONTACT

Email: sales@abstract.co.uk

Landline: +44 (0) 116 2788078

Website: www.abstract.co.uk

117

